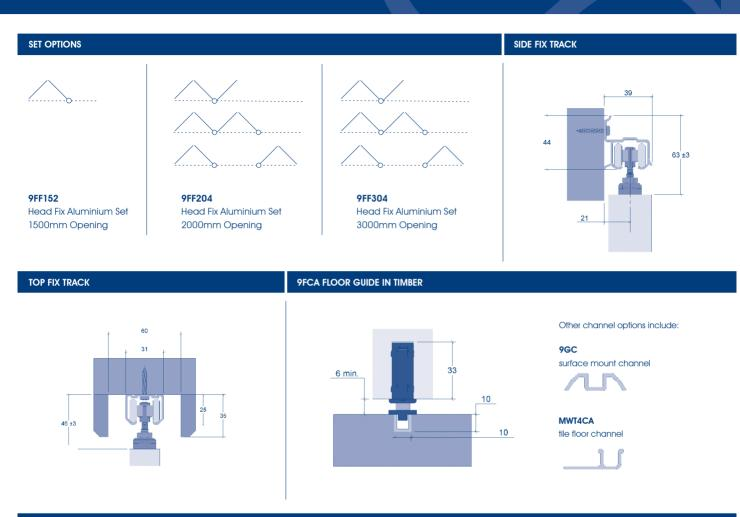
A9F INSTALLATION INSTRUCTIONS

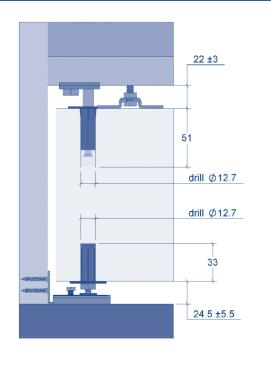
Centor Europe +44 (0)121 701 2500 mail@centor.eu www.centor.eu Centor North America toll free 866-255-0008 mail@centorarchitectural.com www.centorarchitectural.com

m h Centor Asia Pacific 1300 CENTOR mail@centor.com.au www.centor.com.au

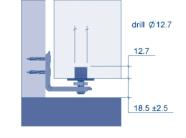




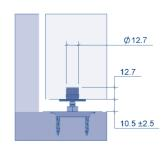
PIVOTS







9WP Wall Mounted Bottom Pivot



9FP Floor Mounted Bottom Pivot

INSTALLATION

Drill pivot and guide rebates, hinge matching panels together, separate panels by releasing one side of each hinge, detach carrier with bolt from carrier bracket, fit top spring-loaded plunger and bottom pivot, fit spring loaded guide (if applicable), feed carriers and top pivot clamp into track, fit track (and guide channel if applicable), adjust and secure top pivot clamp, hang panels one at a time from jamb outwards, use carrier adjusting bolt for final adjustment, tighten lock nut.

DOOR PANEL SIZING

opening width - "C" exact width of panels =

number of panels

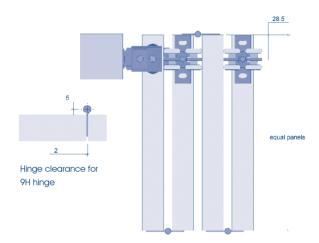
Clearance for doors folding 1 way

clearance "C" = jamb clearance + (number of panels x hinge clearance)

Clearance for doors folding 2 way

clearance "C" = (2 x jamb clearance) + ((number of panels - 1) x hinge clearance)

Select appropriate "jamb clearance" from above illustration based on "jamb panel" stile



HINGED JAMB PANEL INSTALLATION

INSTALLATION

Drill pivot and guide rebates, hinge matching panels together, separate panels by releasing one side of each hinge, detach carrier with bolt from carrier bracket, fit top spring-loaded plunger and bottom pivot, fit spring loaded guide (if applicable), feed carriers and top pivot clamp into track, fit track (and guide channel if applicable), adjust and secure top pivot clamp, hang panels one at a time from jamb outwards, use carrier adjusting bolt for final adjustment, tighten lock nut.

DOOR PANEL SIZING

To avoid error, it is strongly recommended to use Centor's Doorcalc™ software to calculate panel widths. Software is available free of charge at www.centor.com.au

Difference "D" between full panel size and each jamb panel difference "D" = carrier offset (29mm) + 1/2 door thickness + throw of hinge

Total clearances "C" across opening clearances "C" = hinge clearance x (number of panels + 1)

Exact width of panels for doors folding 1 way

opening width + "D" - "C" full panel width =

number of panels

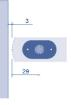
Exact width of panels for doors folding 2 ways

opening width + (2 x "D") - "C" full panel width =

number of panels

Exact width of all jamb panels jamb panel width = full panel width - "D"

6	
29	

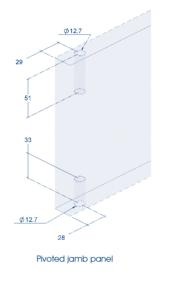




Jamb clearances plain stile

Jamb clearances rounded stile

Jamb clearances chamfered stile





Carrier panel

