

E4 bifold door hardware for panels to 120kg E4S sliding door hardware for panels to 400kg

centor

Centor E4

Engineered Excellence	
High Performance Results	
Effortless Operation	
•	
Proven Durability	
E4 Up Close	
E4 Assurance	
Centor Lifestyle Options	
E4 Product Details	
Architectural Details	
Component Selection	12
Dropbolts	17
Surelock™ Adjustment	20
Common Panel Layouts	2
Centor E4\$	
Startling Carrying Capacity	24
E4S Up Close	25
E4S Product details	20
Component Selection	27

TALLER, WIDER DOOR PANELS, EXPANSES OF FRAMED GLASS



ENGINEERED EXCELLENC

One moment bifold doors are acting as an effective, secure barrier from rain, wind and noise. The next they're effortlessly moved aside to reveal wide open space – with no fixed glass panels or posts. E4's massive weight-bearing capacity sets new standards for functional, stylish ways of bringing the outdoors in. Possible applications for Centor's bifold range are limited only by the imaginations of the world's most progressive architects and designers.

Engineered to withstand the most severe weather, E4 is just as suited to interior use where the ability to visually and physically connect spaces can be equally beneficial and the sound-proofing effect of double-glazing just as important. The benefits to the end-user in flexibly managing interior or exterior space to suit lifestyle or business are literally changing the face of contemporary building design.

E4 Specifications	
max opening width	17600mm
max panel weight	160kg
max panel height	4000mm
max panel width	1300mm
min panel thickness	45mm
max number of panels	16 (8 each direction)

1

PERFORMANCE WITH WEATHERSEALED E4



Internal environment, operational function, durability, painstaking attention to detail and an unerring commitment to quality mean 'Centor-grade' performance, whatever the category. The result is a degree of control and comfort for the end-user that matches the easy flexibility of modern design.

Interior Comfort

E4 is truly a system for all seasons and all locations. Teamed with quality door panels, E4 hardware ensures a formidable barrier against the elements when closed. The integrity of the required interior environment is never compromised.

Rain and Wind

Centor hardware was utilised in the first tracked bifold door system to be certified under Australian Standard AS2047, which specifies the weather performance required of external windows and sliding doors. Doors utilising the E4 system have since passed all tests required for product approval from Florida's meticulous Miami-Dade County testing authorities – the single toughest standard of testing anywhere in the world in a region legendary for its coastal hurricanes and seasonal weather. This means driving rain and howling gales can be shut out completely with the tough E4 system.

Air Infiltration

The E4 system achieves its superior rain and wind resistance in part from the way it allows the folding doors to close snugly against weather seals. In the same way doors using E4 effectively resist air infiltration to a level up to 50 times better than a conventional sliding door.

Noise and Temperature

With double glazing allowed for by E4's impressive panel weight capacity, unprecedented levels of insulation against noise and temperature variation are possible.

HIGH PERFORMANCE RESULTS





While E4's outstanding performance as part of a secure, weatherproof barrier is crucial, it's not until the doors are opened that the space-transforming benefits of the system truly come into play. For maximum enjoyment and use of the system, every effort has been made to ensure that doors glide open and slide shut with the minimum of effort throughout their working life.

Quality Manufacture, Clever Design

E4 carriers, guides and pivots use stainless steel bearings custom machined to extremely fine tolerances on state-of-the-art German and Swiss machinery. Machined wheels are individually precision ground while innovative carrier design prevents scraping on the inside of the overhead track.

Assembly and Installation

Assembly and installation couldn't be easier. Comprehensive instructions are included to ensure precise placement of fittings.

Adjustment

While E4 is designed to operate flawlessly well into the future, built-in adjustment mechanisms make the system tolerant of an imperfect world. Surelock 5, Centor's patented carrier pin locking system ensures that once heights are set they stay set. Should door panels swell or a newly built structure settle over time, the end-user can make vertical and lateral adjustments simply using an Allen key.

Collaborative Design Process

E4's thoughtful design doesn't achieve the highest performance in all categories on its own. It's in its element teamed with the quality products created by Centor's many manufacturing and custom fabricating clients. The Centor technical department can assist in the design process for door sets incorporating the E4 system to ensure that the highest criteria for completed and installed doors are met even in the most unusual applications.

TOUGH TESTING CONDITIONS FOR HIGH STANDARDS OF DURABILITY



While Centor Architectural certainly enjoys its reputation for innovation, ensuring that products meet and exceed the highest standards for durability is just as much a passion. This means a significant investment in repeatedly testing systems under the toughest of conditions – then testing them again.

Laboratory Testing

In addition to extensive weather testing as part of complete door systems, all individual E4 components have been extensively laboratory tested, ensuring years of trouble-free use from hardware which ages with grace.

Cyclic Testing

Centor's minimum requirement of cyclic testing for this product is a grueling 50,000 cycles without a single failure and E4 has been tested in excess of 50,000 cycles without failure or loss of function.

Corrosion Testing

Stainless steel and engineering-grade plastics are used throughout the E4 system and are carefully selected to maximise performance in any environment. Centor conducts regular, thorough corrosion testing in a salt spray chamber, fixing hardware to various substrates to ensure that E4 will perform admirably even in the most exposed of coastal applications.

Structural Testing

As might be expected from a truly heavy-duty system, E4's tested strength is exceptional.

In the course of obtaining approval under the stringent Miami-Dade County testing regime, doors based on the E4 system were subjected to hurricane strength wind loads, flexing the doors in and out five thousand times without component failure. Small and large missile impact testing was also performed as part of the single toughest testing process anywhere in the world.

Finite Element Analysis

Finite Element Analysis (FEA) is a computerised simulation technique where products are exposed to virtual operating environments and accurate predictions made in terms of load and deflection. Centor undertakes FEA in the design process to ensure the best balance of performance, cost and materials in every system.

PROVEN DURABILI



E4 UP CLOS

Even a casual glance at the E4 system gives a strong impression of Centor's commitment to quality, but it's only upon closer inspection that the attention to detail really becomes apparent. Behind E4's tough good looks and robust proportions is a system stacked with standard features and flexible options to choose from. It's a system that looks even better up close.

Materials and Finishes

E4 carriers, guides, pivots and hinges are available in brushed stainless steel or oil rubbed bronze powdercoat on request. Head tracks and sills are produced in extruded aluminium, in natural anodised and custom powdercoat finish. Floor guide channels are produced in extruded aluminium, in natural anodised or custom powdercoat finish. Weatherseals are available in brown, black and white.

Panel Size and Materials

Centor's innovative hinge system enables the use of uniformsized door panels regardless of the door configuration ensuring maximum efficiency in door manufacture. Easily installed hardware can be teamed with standard door panels in timber, aluminium, PVC or fiberglass. Maximum panel weight of 120kg means panel construction from the sturdiest of materials is possible.

Design Features

Top-rolling function means superior performance which is never compromised by the issue of debris in tracks. A floating wall pivot is used to control door stile deflection and bowing on tall doors caused by wind loads or climatic conditions. The type of tall, heavy doors typically used with the E4 system will generally require four hinges at each junction to maintain alignment of panels and seals.

Dropbolts

Easily installed with a dedicated router bit available from Centor, DF and DO dropbolts are available in a range of lengths and finishes to suit every E4 application. Available keyed and non-keyed, the clean-lined DF and DO dropbolts anchor doors firmly in the closed position. Together with the weather seals, they eliminate rattling in strong winds.







If success in modern design can be measured by the degree of comfort and ease afforded to the end-user, then Centor E4 again rates highly. E4's superior function and performance goes a long way to creating a relaxed setting, while a range of other measures allow the system to be utilised with complete confidence.

Unparalleled Security

The E4 system responds to an increasingly security conscious market place with measures designed to ensure unwanted visitors are excluded – as well as the elements.

Concealed Fittings

When doors utilising E4 are closed there are no externally accessible parts that can be removed or damaged. Screw fixings are concealed and hinge caps are retained by hidden fasteners.

Locking Screw Technology

The E4 system incorporates locking screw technology which ensures the E4 hardware cannot be removed from the track when the doors are closed.

Specifying E4

For detailed component selection, including calculating size and number of door panels, specifiers can utilise Doorcalc, Centor's free specification and ordering software. Doorcalc is available from www.centor.com.au

Architects and designers can feel comfortable simply specifying 'Centor E4' and leaving detailed component selection to the builder, joiner or fabricator.

Warranty

In line with a commitment to the highest possible quality Centor offers a 10-year warranty on E4 hardware.



WINDOW & DOOR HARDWARE CREATED FOR REAL LIFE SITUATIONS



Centor Folding

Based on the same functional geometry but with distinctive capacity and features, Centor's internal and external bifold range offers an alternative for every application. From the smallest folding window to four metre high walls of glass which fold away in seconds, Centor bifold systems create a formidable barrier against the elements, yet glide open with finger-tip ease.

EW and E2 are the mainstays of this flexible product range. Developed first and constantly upgraded since their inception they remain the perfect choice for the private residence or lighter commercial application. E2i is Centor's internal bifold system which has no sill or guide channel, allowing for seamless transitions between indoor spaces.

E3 and E4 are Centor's responses to the demands of architects and consumers wishing to expand the potential of bifold innovation into heavier-duty residential and commercial applications. E3 doubles the panel weight capacity of the E2 system, making

even sturdier panel materials and double glazing possible. The E4 system takes it even further with a massive 120kg panel weight capacity and substantially increased height, width and overall measurement specifications, ensuring that Centor bifold systems remain the perfect choice for every project.

Centor Screening

The award-winning S1E Eco-Screen™ is the latest innovation from Centor. Available with insect screen or solar control blind fabrics up to 3.2 metres high and 7.6 metres wide, S1E may be used with E4-based doors.

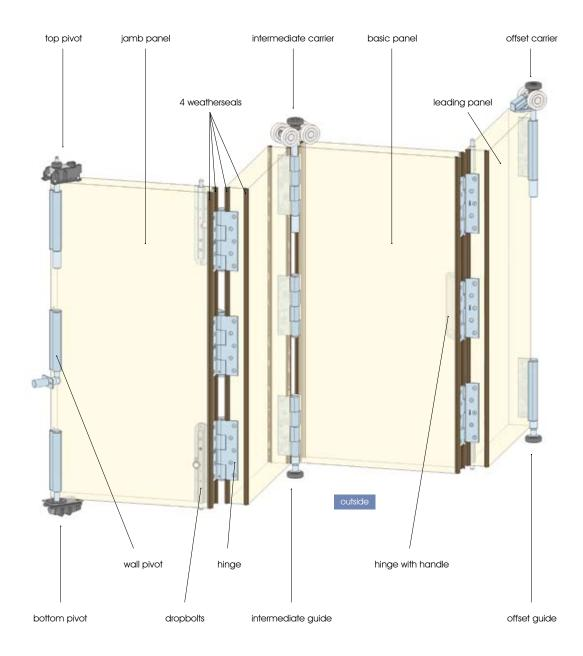
7

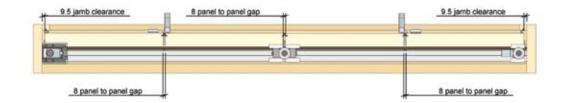
CENTOR LIFESTYLE OPTIONS

E4 PRODUCT DETAILS

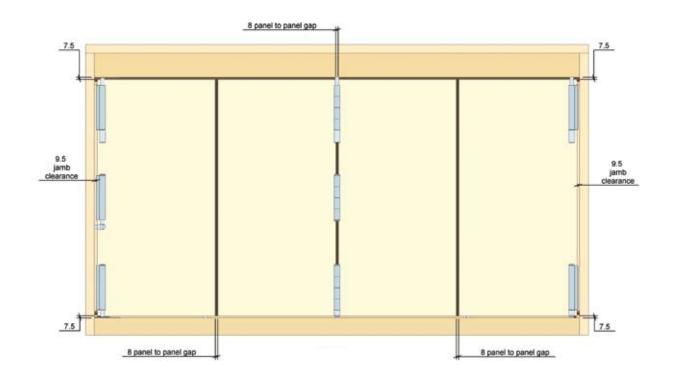
Downloadable DXF or DWG files ready for use in your own documentation are a convenient resource for architects and specifiers wishing to use Centor systems.

E4 DXF or DWG files can be downloaded from www.centor.com.au



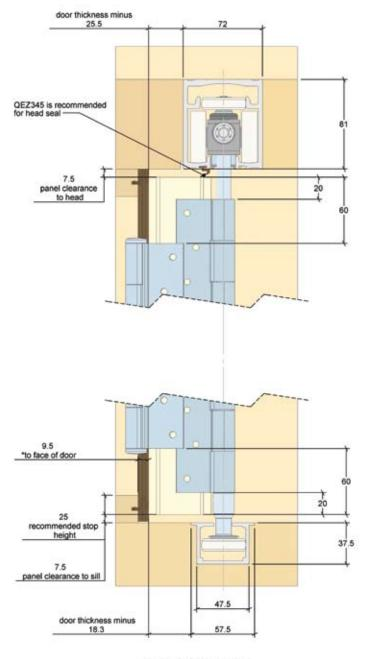


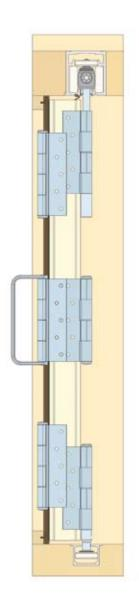
E4-001.DXF



E4-002.DXF

9



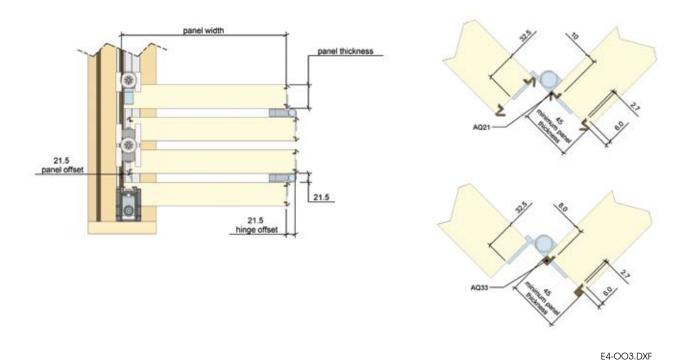


* recommended seal is E4QLS

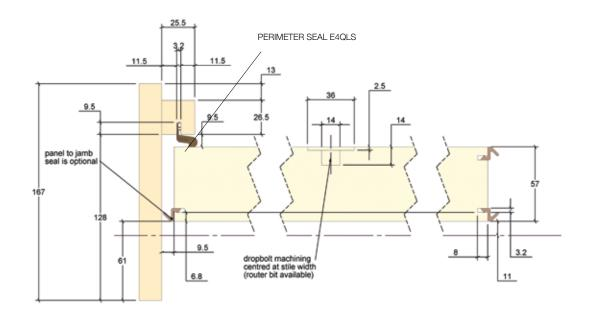
E4-004.DXF

E4 ARCHITECTURAL DETAIL

Equal Sized Panels



E4 Jamb for 57.2mm Door Thickness (typical)



E4 is specified with 5 separate component groups. Components are required from each group to build an E4 folding door system.

- 1 Track choose surface finish and size required to suit opening
- 2 Sill Assembly choose a pre-assembled Centor sill with surface finish, floor guide type and size to suit opening
- 3 **Door Hardware Sets** choose surface finish, floor guide type and sets required to suit panel layout
- 4 **Dropbolts** choose surface finish, type, size & number required to suit panel layout
- 5 Weather Seals choose colour, type and amount of each seal required to suit opening size and panel layout

TRACK

PART	TRACK	PRODUCT CODE	DESCRIPTION
	aluminium track,	E4TM4N	4000mm machined track, natural anodised
	machined	E4TM6N	5700mm machined track, natural anodised

CHANNEL SELECTION

PART	CHANNEL	PRODUCT CODE	DESCRIPTION
	aluminium floor channel	E4FCM4N	4000mm machined channel, natural anodised
TT	pre-machined	E4FCM6N	5700mm machined channel, natural anodised

INTERMEDIATE CARRIER SET

PART	PARTS ON PANELS	PRODUCT CODE	DESCRIPTION
PARI	PARIS ON PANELS	E4ICSS E4ICSQ	intermediate carrier set, stainless steel intermediate carrier set, oil rubbed bronze powdercoat*

 $[\]ensuremath{^{\star}}$ Longer lead times apply. Please contact Centor for details.

OFFSET CARRIER SET

PART	PARTS ON PANELS	PRODUCT CODE	DESCRIPTION
		E4OCSQ	offset carrier set, stainless steel offset carrier set, oil rubbed bronze powdercoat*

 $[\]ensuremath{^{\star}}$ Longer lead times apply. Please contact Centor for details.

PIVOT SET – WALL PIVOT

Wall pivots are recommended on door panels over 2250mm. Wall pivots are strongly recommended on all door panels in wet or humid climates, exposed locations, inward opening applications and unstable timber doors. On very tall doors with four hinges second pivot can be used on door panels to match the additional row of hinges.



a) pivot set

b) pivot set and jamb mounted middle wall pivot recommended on door panels over 2250mm to prevent/control deflection and bowing

c) pivot set and jamb mounted two middle wall pivots recommended for door panels over 2750mm

HALF OFFSET HINGE SET

PART	PARTS ON PANELS	PRODUCT CODE	DESCRIPTION
		E4HHSS E4HHSQ	half offset hinge set, stainless steel half offset hinge set, oil rubbed bronze powdercoat*

 $[\]ensuremath{^{\star}}$ Longer lead times apply. Please contact Centor for details.

14

STRAIGHT HINGE SET

PART	PARTS ON PANELS	PRODUCT CODE	DESCRIPTION
		E4HSQ	straight hinge set, stainless steel straight hinge set, oil rubbed bronze powdercoat*

 $[\]ensuremath{^{\star}}$ Longer lead times apply. Please contact Centor for details.

SINGLE HALF OFFSET HINGE (recommended for doors over 2250mm)

PART	PARTS ON PANELS	PRODUCT CODE	DESCRIPTION
		E4HHNHS	hinge, stainless steel
		E4HHNHQ	hinge, oil rubbed bronze powdercoat*

^{*} Longer lead times apply. Please contact Centor for details.

SINGLE STRAIGHT HINGE (recommended for doors over 2250mm)

PART	PARTS ON PANELS	PRODUCT CODE	DESCRIPTION
		E4HS	hinge, stainless steel
	Villa Villa	E4HQ	hinge, oil rubbed bronze powdercoat*

^{*} Longer lead times apply. Please contact Centor for details.

WEATHERSEALS AND ASTRAGAL SELECTION

PART	PRODUCT CODE	DESCRIPTION
	AQ21B	Schlegel Aquamac 21, brown
	AQ21L	Schlegel Aquamac 21, black
	AQ21W	Schlegel Aquamac 21, white
	E4QLSB	Schlegel Q-lon perimeter seal, brown
	E4QLSW	Schlegel Q-Ion perimeter seal, white

WEATHERSEAL ALTERNATE SELECTION

PART	PRODUCT CODE	DESCRIPTION
	AQ33B	Schlegel Aquamac 33, brown
200	AQ33L	Schlegel Aquamac 33, black
	AQ33W	Schlegel Aquamac 33, white
	AQ109B	Schlegel Aquamac 109, brown
	AQ109L	Schlegel Aquamac 109, black
	AQ109W	Schlegel Aquamac 109, white

AVAILABLE IN A RANGE OF LENGTHS AND FINISHES



DROPBOLIS

Centor's stylish, flush-mounting dropbolts are the ideal solution for fastening or securing bifold doors based on the E4 system. Easily installed with a dedicated router bit available from Centor, DF and DO dropbolts are available in a range of lengths and finishes to suit many applications. The bolts are available keyed alike and may be re-keyed by a professional locksmith.

Centor DF

Rated to resist the most extreme wind conditions (up to 450kg force in certain timbers) DF dropbolts feature rounded styling and are suited to use with outward opening bifold doors, french doors and sliding doors. Available in 200mm, 400mm, 600mm and 1000mm lengths with a 20mm throw they come in natural and gold anodised, chrome, brushed metallic and custom powdercoated finishes. Keyed DF dropbolts feature a unique bifold damage-proofing mechanism which prevents the bolt being operated while the key remains in the lock.

Centor DO

Designed specifically for use with inward opening bifold doors Centor DO comes into its own wherever an offset bolt is required, features an extended 20mm throw. Rated to resist wind conditions up to 200kg force in certain timbers, DO is available in 200mm, 400mm and 600mm lengths. Do comes in natural and gold anodised and brushed metallic finishes. Keyed DO dropbolts feature a unique bifold damage-proofing mechanism which prevents the bolt being operated while the key remains in the lock.





DROPBOLTS / OUTWARD OPENING

DF - KEYED

PART	PRODUCT CODE	DESCRIPTION
-	DBFO200KRN	200mm dropbolt, keyed, natural anodised
	DBFO200KRG	200mm dropbolt, keyed, gold anodised
ap	DBFO200KRL	200mm dropbolt, keyed, black powdercoat
	DBFO200KRW	200mm dropbolt, keyed, white powdercoat
9	DBFO200KRPC	200mm dropbolt, keyed, custom powdercoat
	DBFO200KRX	200mm dropbolt, keyed, brushed metallic
	DBFO200KRC	200mm dropbolt, keyed, chrome
	DBFO400KRN	400mm dropbolt, keyed, natural anodised
	DBFO400KRG	400mm dropbolt, keyed, gold anodised
	DBFO400KRX	400mm dropbolt, keyed, brushed metallic
	DBFO600KRN	600mm dropbolt, keyed, natural anodised
	DBFO600KRG	600mm dropbolt, keyed, gold anodised
	DBFO600KRX	600mm dropbolt, keyed, brushed metallic
	DBFO1000KRN	1000mm dropbott, keyed, natural anodised
	DBFO1000KRX	1000mm dropbott, keyed, brushed metallic

Custom powdercoat available by special order

DF - NON-KEYED

PART	PRODUCT CODE	DESCRIPTION
	DBFO200NRN	200mm dropbolt, non-keyed, natural anodised
۵	DBFO200NRG	200mm dropbolt, non-keyed, gold anodised
	DBFO200NRL	200mm dropbolt, non-keyed, black powdercoat
	DBFO200NRW	200mm dropbolt, non-keyed, white powdercoat
3	DBFO200NRPC	200mm dropbolt, non-keyed, custom powdercoat
	DBFO200NRC	200mm dropbolt, non-keyed, chrome
	DBFO200NRX	200mm dropbolt, non-keyed, brushed metallic
	DBFO400NRN	400mm dropbolt, non-keyed, natural anodised
	DBFO400NRG	400mm dropbolt, non-keyed, gold anodised
	DBFO400NRX	400mm dropbolt, non-keyed, brushed metallic
	DBFO600NRN	600mm dropbolt, non-keyed, natural anodised
	DBFO600NRG	600mm dropbolt, non-keyed, gold anodised
	DBFO600NRX	600mm dropbolt, non-keyed, brushed metallic
	DBFO1000NRN	1000mm dropbolt, non-keyed, natural anodised
	DBFO1000NRX	1000mm dropbolt, non-keyed, brushed metallic

Custom powdercoat available by special order

DROPBOLTS / INWARD OPENING

DOe – KEYED

PARTS	PRODUCT CODE	DESCRIPTION
0	DBOE200KRN	200mm dropbolt, keyed, natural anodised
	DBOE200KRG	200mm dropbolt, keyed, gold anodised
4	DBOE200KRX	200mm dropbott, keyed, brushed metallic
40		

DOe - NON-KEYED

PARTS	PRODUCT CODE	DESCRIPTION
	DBOE200NRN	200mm dropbolt, non-keyed, natural anodised
<u>D</u>	DBOE200NRG	200mm dropbolt, non-keyed, gold anodised
	DBOE200NRX	200mm dropbolt, non-keyed, brushed metallic
	DBOE400NRN	400mm dropbolt, non-keyed, natural anodised
298	DBOE400NRG	400mm dropbolt, non-keyed, gold anodised
	DBOE400NRX	400mm dropbolt, non-keyed, brushed metallic
	DBOE600NRN	600mm dropbolt, non-keyed, natural anodised
	DBOE600NRG	600mm dropbolt, non-keyed, gold anodised
	DBOE600NRX	600mm dropbolt, non-keyed, brushed metallic
	DBOE1000NRN	1000mm dropbolt, non-keyed, natural anodised
	DBOE1000NRG	1000mm dropbolt, non-keyed, gold anodised
	DBOE1000NRX	1000mm dropbolt, non-keyed, brushed metallic
		I .

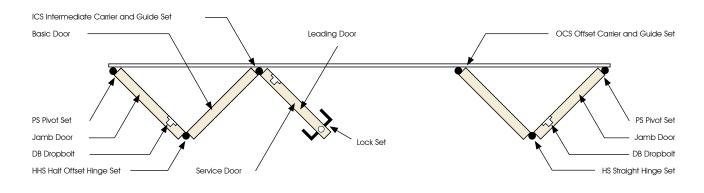
E4 COMMON PANEL LAYOUTS

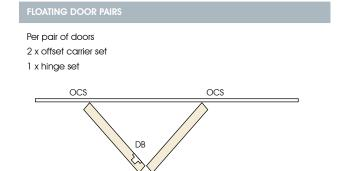
HARDWARE LEGEND		
PS	pivot set	
WPS	wall pivot set	
ICS	intermediate carrier set	
OCS	offset carrier set (reversible)	
HS	straight hinge set	
HHS	half offset hinge set	
DB	dropbolt	

Lock set	
Handles / Lock sets refer to Centor E at www.centor.com.au	Door Furniture
Dropbolts top and bottom	

Note> Wall Pivot Set recommended for doors over 2250mm in height.

HARDWARE APPLICATION (3L2R





CODE	OPENING CONFIGURATION	HARDWARE
2L	inside WPS, PS not accessible from exterior outside OCS	1 x pivot set 1 x wall pivot set 1 x offset carrier set 1 x hinge set 2 x dropbolt
2L1R	inside WPS, PS WPS, PS outside HS	2 x pivot set 2 x wall pivot set 1 x offset carrier set 1 x hinge set 2 x dropbolt
3L	inside WPS, PS ICS outside	1 x pivot set 1 x wall pivot set 1 x intermediate carrier set 1 x half offset hinge set 2 x dropbolt
3L1R	inside WPS, PS ICS WPS, PS outside may be reversed	2 x pivot set 2 x wall pivot set 1 x intermediate carrier set 1 x half offset hinge set 4 x dropbolt
4L	inside WPS, PS ICS OCS not accessible from exterior outside HHS HHS	1 x pivot set 1 x wall pivot set 1 x intermediate carrier set 1 x offset carrier set 2 x half offset hinge set 4 x dropbolt
4L1R	inside WPS, PS ICS WPS, PS outside HHS HHS	2 x pivot set 2 x wall pivot set 1 x intermediate carrier set 1 x offset carrier set 2 x half offset hinge set 4 x dropbolt
3L2R	inside WPS, PS ICS WPS, PS outside HHS HS	2 x pivot set 2 x wall pivot set 1 x intermediate carrier set 1 x offset carrier set 1 x hinge set 1 x half offset hinge set 4 x dropbolt
5L	inside WPS, PS ICS ICS outside HHS HS	1 x pivot set 1 x wall pivot set 2 x intermediate carrier set 1 x hinge set 1 x half offset hinge set 4 x dropbolt
3L3R	inside WPS, PS ICS ICS WPS, PS outside may be reversed HHS	2 x pivot set 2 x wall pivot set 2 x intermediate carrier set 2 x half offset hinge set 6 x dropbolt
7L	inside WPS, PS ICS ICS ICS outside HHS HS HS	1 x pivot set 1 x wall pivot set 3 x intermediate carrier set 2 x hinge set 1 x half offset hinge set 6 x dropbolt
4L3R	inside WPS, PS ICS OCS ICS WPS, PS outside	2 x pivot set 2 x wall pivot set 2 x intermediate carrier set 1 x offset carrier set 3 x half offset hinge set 6 x dropbolt
5L2R	inside WPS, PS ICS ICS OCS WPS, PS outside HHS HS	2 x pivot set 2 x wall pivot set 2 x intermediate carrier set 1 x offset carrier set 2 x hinge set 1 x half offset hinge set 6 x dropbolt
5L3R	inside WPS, PS ICS ICS ICS WPS, PS outside HHS HS ICS WPS, PS HHS HHS HHS	2 x pivot set 2 x wall pivot set 3 x intermediate carrier set 1 x hinge set 2 x half offset hinge set 8 x dropbolt

E4 COMMON PANEL LAYOUTS / OUTWARD

CODE	OPENING CONFIGURATION	HARDWARE
2R	inside PS, WPS not accessible from exterior outside OCS HS	1 x pivot set 1 x wall pivot set 1 x offset carrier set 1 x hinge set 2 x dropbott
1L2R	inside WPS, PS WPS, PS outside OCS HS	2 x pivot set 2 x wall pivot set 1 x offset carrier set 1 x hinge set 2 x dropbott
3R	outside ICS WPS, PS HHS	1 x pivot set 1 x wall pivot set 1 x intermediate carrier set 1 x half offset hinge set 2 x dropbolt
1L3R	outside WPS, PS ICS WPS, PS HHS	2 x pivot set 2 x wall pivot set 1 x intermediate carrier set 1 x half offset hinge set 4 x dropbolt
2L2R	inside WPS, PS OCS OCS WPS, PS not accessible from exterior outside HS HS	2 x pivot set 2 x wall pivot set 2 x offset carrier set 2 x hinge set 4 x dropbott
1L4R	outside WPS, PS OCS ICS WPS, PS HHS HHS	2 x pivot set 2 x wall pivot set 1 x intermediate carrier set 1 x offset carrier set 2 x half offset hinge set 4 x dropbolt
4R	outside OCS ICS WPS, PS not accessible from exterior HHS HHS	1 x pivot set 1 x wall pivot set 1 x intermediate carrier set 1 x offset carrier set 2 x half offset hinge set 4 x dropbolt
2L3R	inside WPS, PS OCS ICS WPS, PS outside HS HHS	2 x pivot set 2 x wall pivot set 1 x intermediate carrier set 1 x offset carrier set 1 x hinge set 1 x half offset hinge set 4 x dropbolt
5R	outside ICS ICS WPS, PS HS HHS	1 x pivot set 1 x wall pivot set 2 x intermediate carrier set 1 x hinge set 1 x half offset hinge set 4 x dropbolt
3L4R	outside WPS, PS ICS OCS ICS WPS, PS HHS HHS HHS	2 x pivot set 2 x wall pivot set 2 x intermediate carrier set 1 x offset carrier set 3 x half offset hinge set 6 x dropbolt
7R	outside ICS ICS ICS WPS, PS HS HS HHS	1 x pivot set 1 x wall pivot set 3 x intermediate carrier set 2 x hinge set 1 x half offset hinge set 6 x dropbolt
2L5R	outside WPS, PS OCS ICS ICS WPS, PS HS HHS	2 x pivot set 2 x wall pivot set 2 x intermediate carrier set 1 x offset carrier set 2 x hinge set 1 x half offset hinge set 6 x dropbolt
8R	outside OCS ICS ICS ICS ICS NPS, PS not accessible from exterior	1 x pivot set 1 x wall pivot set 3 x intermediate carrier set 1 x offset carrier set 2 x hinge set 2 x half offset hinge set 8 x dropbolt





Larger and larger external openings; architecture which dismisses the mere notion of openness and strives for the real thing; sometimes even the vast possibilities of the E4 bifold system aren't quite enough. Other times design requirements limit lateral movement to a single plane, but still with the same high standard of performance and aesthetics. Centor E4S brings E4's robust good looks and startling carrying capacity to large scale openings of the sliding variety.

Further blurring the boundaries between indoor and outdoor space, the distinct attributes of E4S allow for even larger, more heavily constructed panels; complete walls of framed glazing that can be moved aside in seconds. With doors closed the large panels create an illusion of permanence, while views remain unobstructed and hefty frames are anchored solidly in place against the weather. Opened up, doors based on the E4S system allow for an unprecedented freedom of flow. Breezes, aromas, pedestrians, conversation; with E4S there's simply nothing to get in the way.

E4S Specifications	
max opening weight	400kg
max panel height	4000mm
max panel width	3000mm
max panel area	8m²
min panel thickness	38mm

STARTLING CARRYING CAPACITY FOR LARGE SCALE SLIDING OPENINGS



Allowing for the 'wow' factor in even the quietest environment, E4S creates a whole new range of possibilities for high-end architectural openings in both residential and commercial applications. Taken indoors E4S allows for substantial moveable partitions with acoustically appropriate materials for the office or home theatre environment and an operational feel that matches the slick look.

Adjustable Carriers

Four-wheeled carriers are fully articulated to ensure that all wheels share the load. Precision-ground stainless steel bearing wheels with nylon tyres make for an unprecedented smoothness of function for substantial siding doors. Vertical adjustment enables perfect alignment of the panel and seals so that sight lines are beautifully catered for.

Floor Guides

A guide channel can be located in the base of the door for minimum disruption of the floors; alternatively for strength and security multiple guide points can be positioned on the base of the door running in a floor channel.

Design Flexibility

The operational ease and structural integrity of the E4S system allow for the system's use almost anywhere. The carrier and guide system E4S-based doors are built around allows for simple fixing to almost any substrate.

Lasting Quality

Constructed from stainless steel and engineering polymers, that beautiful first day impression will last a lifetime. Centor's reputation for reliable performance is kept intact by another premium product.

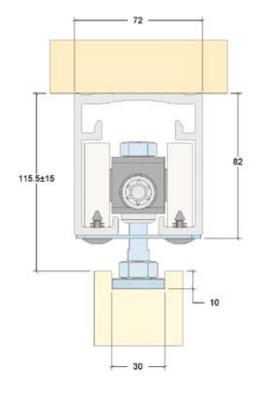
Specifying E4S

Architects and specifiers can feel comfortable simply specifying 'Centor E4S' and leaving detailed component selection to the builder, joiner or fabricator.



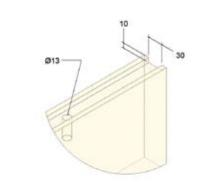
E4S PRODUCT DETAILS

Head Detail

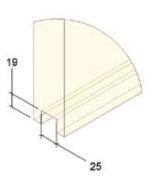


E4S-OO1.DXF


Door Preparation – Carriers



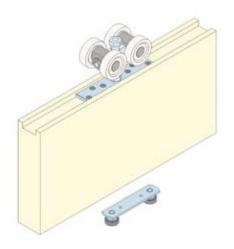
Door Preparation – Guide Channel



Guide Channel Concealed In Door



Guide Channel In Floor



E4S is specified with 5 separate component groups. Components are required from each group to build an E4S sliding door system except when indicated otherwise.

- 1 Track choose surface finish, size and number required to suit opening
- 2 Carriers choose number required to suit door frame and panel layout
- 3 Guides choose guiding method and number required to suit panel layout
- 4 Channel* choose material, surface finish, size and number required to suit opening
- 5 **Accessories** choose items which best suit opening and door panel requirements
- * Channels are an optional item.

TRACK

PART	TRACK	PRODUCT CODE	DESCRIPTION
	aluminium track,	E4TM4N	4000mm machined track, natural anodised
	machined	E4TM6N	5700mm machined track, natural anodised

CHANNEL

PART	CHANNEL	PRODUCT CODE	DESCRIPTION
	straight channel 26mm	E2FCA2N	2000mm 19 x 26mm aluminium channel, natural anodised
		E2FCA3N	3000mm 19 x 26mm aluminium channel, natural anodised
		E2FCA4N	4000mm 19 x 26mm aluminium channel, natural anodised
		E2FCA6N	5700mm 19 x 26mm aluminium channel, natural anodised

PARTS

PART	PRODUCT CODE	DESCRIPTION
	E44CCNSS	4 wheel carrier and mounting plate
	E4APC	access cover plate
	E4TJPA	track joining plate
	E4DS	door stop
	AIFGD	double roller guide, stainless steel precision stainless sealed bearing 22mm diameter
0.	ATFGS	single roller guide, stainless steel precision stainless sealed bearing 22mm diameter



Centor Australia Pty Ltd | ABN 96 009 716 189

telephone 1300 CENTOR (1300 236 867) facsimile 1300 CENFAX (1300 236 329) mail@centor.com.au | www.centor.com.au

BRISBANE

Centor Australia Pty Ltd Head Office & Factory 997 Kingsford Smith Drive PO Box 1550 Eagle Farm QLD 4009

SYDNEY

Centor Australia Pty Ltd Unit 1/5 Merryvale Road Minto NSW 2566

MELBOURNE

Centor Australia Pty LtdSuite G03/12 Corporate Drive
Moorabbin VIC 3189

ADELAIDE

Centor Australia Pty Ltd 34 Fullarton Road Norwood SA 5067

PERTH

Centor Australia Pty Ltd Unit 5b, 151 Herdsman Parade Wembley WA 6014

TASMANIA Launceston Access Hardware Pty Ltd 12 Goodman Court Launceston TAS 7248 telephone +61 3 6324 4900

Hobart Access Hardware Pty Ltd 21 Brisbane Street Hobart TAS 7000 telephone +61 3 6235 9000 facsimile +61 3 6235 9001



